



### **EXPERTS IN TURF CARE**

Join the ranks of satisfied customers around the globe – make Toro the preferred name at your home.

On golf courses, parks, municipalities, sports fields and individual lawns around the world, our commitment to providing innovative, high quality products and systems to maintain turf has become legendary.

From baseball diamonds in Toro's U.S. homeland, and Professional Football pitches around the world, to St. Andrews and Wimbledon, Toro mowers are used to maintain some of the most prestigious grassed areas in the world. This passion and experience also led us to develop high quality equipment for home use, with products that make tending your garden as simple and effortless as possible – so you can spend more of your time enjoying its beauty.



Trusted by Professionals and Homeowners around the Globe

Learn more at Toro's History, at Youtube.com/TOROEUROPE









Feature highlighted in **blue** point to innovative, smart features developed by Toro to enhance your mowing experience.

#### TRACTION ASSIST HANDLE\* +

Makes it easier to navigate hilly terrain.

### BLADE BRAKE CLUTCH (BBC)\* ⊢

On BBC models, the clutch stops the cutterblade but enables the engine to continue running. This minimises re-starts, and saves you time while emptying the grassbag, it is also useful when travelling over non-grassed areas.

#### **OPERATOR PRESENCE CONTROL**

This safety lever, when released, stops the engine and cutterblade completely (cutterblade only on BBC models).

#### **ELECTRIC START (ES)\***

Electric key start offers effortless engine starting on the turn of a key.

### 3 SPEED (3S)\*

Three speed models have three fixed settings for optimum speed and best collection or recycling performance.

### RECYCLE-ON-DEMAND (ROD)\*

Recycle-on-Demand gives you the ability to switch between Recycle and Collect modes with an easy to use lever.

### **GRASS/LEAF COLLECTION**

To collect leaves, simply raise the mower to the highest setting above your grass to shred and collect.

### **OHV/OHC ENGINES\***

Lighter, quieter engines with reduced emissions. Full engine lubrication systems reduce wear for a longer lasting engine.

### WHEEL BEARINGS\*

Ball bearing wheels offer durability and ensure smooth running.

### **■ AUTOMATIC DRIVE SYSTEM (ADS)\***

This intelligent drive-technology allows you to work at your own pace - the mower is self propelled but automatically moves as quickly or as slowly as you do, continually adapting to your chosen walking speed, even on slopes.



### **HEIGHT ADJUSTABLE HANDLEBAR\***

Handlebar can be easily adjusted to different heights to suit the operator.



### **QUICK STORAGE HANDLEBAR\***

Release the lever to stow the handlebar in the upright lock position. The grass bag can be stored on the handlebar, saving space and allowing the grass bag to dry effectively.



### **EASY FOLDING HANDLEBARS\***

Handlebars fold for easy transport and compact storage.



Adjust 2 or 4 individual levers (model dependent) to cut your grass to the desired height.

### WASHOUT PORT\*

Connect a hose to the washout port to easily clean grass cuttings from under the deck. This prevents grass build up, and maintains better performance.

DUAL FORCE

AUTOMATIC



### **HOW DOES RECYCLING WORK?\***



### **BLADE TECHNOLOGY**

Grass is cut and lifted up by Toro's high-lift blades. These blades create a powerful updraft that lifts the grass for a clean, even cut. The blade also keeps the clippings airborne to ensure they are thoroughly processed.



### **CUTTING CHAMBER**

The unique shape of the cutting chamber is optimised for each product to ensure the best recycling performance. Tests are performed for each product, to optimise grass clipping circulation and recycling.



### **KICKERS**

Strategically placed kickers in the cutting chamber divert the clippings back into the blade for additional cutting. The grass clippings are small enough to be useful to your lawn as nutrients and will not add thatch to the turf.



### **ACCELERATOR**

After clippings have been thoroughly processed, accelerators create an outward force to push clippings down to the turf. This ensures the clippings filter through the grass plants and leave no after-cut residue. In the end, valuable nutrients and moisture are returned to the turf.

### WHY RECYCLING:

### 1. TIME SAVING

Spend less time emptying grassbags with Toro's recycling technology. Because the finely chopped clippings are returned to the soil, there are no bags to empty. Simply adjust to recycler mode to make quick work of mowing any garden.

### 2. BENEFICIAL TO YOUR TURF

With Toro's recycler technology nutrient-rich clippings are returned to the soil where they quickly decompose and feed the roots for a healthy, lush garden.

### 3. ENVIRONMENTALLY FRIENDLY

Without the need to remove clippings there is no need for disposal, and you help the environment through eliminating transportation costs and landfill use.



### MYTH BUSTED.

Recycling does not create thatch.



### 2016 LINE UP HIGHLIGHTS

# 55cm SMARTSTOW® RECYCLER

The breakthrough Mow 'n' Stow™ engine technology by Briggs & Stratton® allows this 55cm Recycler to be stored vertically after every use with no petrol or oil leaks.

FOR MORE INFORMATION SEE PAGES 12-13





\*Space savings are in relation to the space occupied by a Toro 55cm Walk-Power Mower that is stored with the handle in the standard operating position.

# ALL WHEEL DRIVE RECYCLER WITH AUTOMATIC DRIVE

Introducing the lightest and most manoeuvrable AWD mower on the market. Featuring AutoMatic Drive with traction assist and dual variable transmissions it's perfect for tackling tough hills and slopes. Maintain superior quality of cut with easy handling, control and Toro's proven durability and reliability.

FOR MORE INFORMATION SEE PAGES 14-15



# GREAT FOR SLOPES

### **TIMEMASTER**

### WITH ELECTRIC START

For homeowners with large gardens or grassed areas to mow, the Toro TimeMaster  $^{\text{TM}}$  covers more ground in far less time.

FOR MORE INFORMATION SEE PAGES 16-17






### TIMECUTTER ZERO TURN MOWER

All the advantages of a zero turn mower, but with a steering wheel and steerable front castors. Perfect for those looking for the time savings of a zero turn mower, but who prefer a steering wheel to levers.

### Features to look for:

- Steering Wheel
- SmartPark™ braking system
- NEW 708cc Toro V-twin Engine with exclusive features
- Tilting steering column
- New thicker frame & deck
- Narrow and wide frame options
- KeyChoice safety feature





### **TITAN® ZX**

The more land you have, the greater your mowing needs. That's where the TITAN delivers. This heavy-duty series is packed with commercial-grade features for pure mowing muscle. But it's also designed with home owners in mind, so it's user-friendly, smooth and comfortable.

### Additional Features:

· Gentle on turf





### **ELECTRIC BLOWER/VACS**



### **NEW LARGER METAL IMPELLER**

This serrated metal impeller on the Ultra reduces 88% of mulched debris to less than 1½ cm and the UltraPlus will reduce 97% of debris to less than 1½ cm, significantly reducing leaf volume and producing fine compost ready mulch.



### **VARIABLE SPEED CONTROL**

Match the air-speed to the task in both blower and vac mode for optimum performance.



### SHREDZ-ALL™ SHRED RING

For increased bagging efficiency on the Ultra Plus model only, the Shredz-All shred ring pulverizes vacuumed material into a fine mulch, reducing the number of bags required.

# GET THE JOB DONE **FASTER**

When fallen leaves spread across the lawn, these lightweight electric blower/vacs make light work of clearing them from your garden. The new Ultra and UltraPlus models are 3 machines in 1; a powerful blower, high speed vacuum and leaf shredder. With a powerful jet of air they effortlessly propel garden leaves into a pile, where they can be collected or shredded ready for the compost heap. Detachable power cord included.



WATCH THE VIDEO
ToroNEW.com/BLOWERS









MODEL	51563	51681
KEY FEATURES	Ultra	UltraPlus
SPEED CONTROL	Variable	Variable
MAXIMUM AIR SPEED	up to 250 mph	up to 250 mph
LOW AIR SPEED	100 mph	100 mph
SHREDZ-ALL™ SHRED RING	-	Standard
OSCILLATING NOZZLE	-	Standard
	i	i i







### **RECYCLER TECHNOLOGY**

Front throw chamber and Atomic® blade lift are designed to suspend and re-cut clippings into a fine mulch which promotes a healthy, lush lawn.



### 3-IN-1 VERSATILITY

You can use the mower:

- 1) As a Recycler®.
- 2) To collect grass.
- 3) In Side or Rear discharge mode. (Varies by model see specification tables on page 36)



### **BLADE BRAKE CLUTCH (BBC)**

The BBC stops the cutterblade but enables the engine to continue running, while emptying the bag or travelling over non-grassed areas. (20958 only)

### **AT HOME** IN ANY GARDEN

Toro Recycler mowers are a cut above your ordinary mulching mowers. The patented Recycler cutting system processes clippings up to 15 times before they are forced back into the turf where they decompose quickly and provide nutrients and moisture to the soil. Rear collection comes as standard too, for when conditions are not ideal for recycling (for example, at the start or end of the season, when the grass may be longer).



### **WATCH THE VIDEO**

Toro.com/RECYCLING








MODEL	20950	20952	29639	20955	20956	20958
KEY FEATURES	ADS, ROD	ADS, ROD, ES	SP	ADS, ROD	ADS, ROD, ES	ADS, ROD, BBC
<b>Cutting Width</b>	48cm	48cm	50cm	55cm	55cm	55cm
Lawn Area	Medium	Medium	Medium	Large	Large	Large
Engine	Toro OHV 159cc	Toro OHV 159cc with Alternator	Toro OHV 159cc	Briggs & Stratton Series 675 Exi 163cc (from Spring 2016)	Briggs & Stratton Series 675 190cc	Briggs & Stratton Series 675 190cc





### **EASY TO STORE, EASY TO MAINTAIN**

SmartStow<sup>™</sup> technology folds, locks and stores your mower vertically in three simple steps.







# **SMARTSTOW®** THE **PERFECT FIT**

Our Recycler with SmartStow® is a first-of-its-kind, space-saving petrol mower, coupled with the proven durability, reliability and superior quality of cut of Toro's Recycler cutting system. Breakthrough Mow 'n' Stow™ engine technology from Briggs & Stratton® allows the mower to be stored vertically after every use without petrol or oil leaks. This reduces the storage footprint needed for your mower by up to 70%+, and offers easier access to clean under the deck and check the blade.



- TAKES UP TO —

**LESS SPACE** 

IN YOUR GARAGE \*Space savings are in relation to the space occupied by a Toro 55cm walk-powe Mower that is stored with the handle in the

standard operating position.









MODEL	20959
KEY FEATURES	SP
Cutting Width	55cm
Lawn Area	Medium/Large
Engine	Briggs & Stratton Series 675 Mow 'n' Stow™ 190cc





TORO'S AUTOMATIC DRIVE SYSTEM

The traction assist handle helps keep you mowing at a steady speed and senses and smoothly adjusts to your preferred walking pace.



**RECYCLE ON DEMAND** 

Quickly switch from Recycling to collecting with just the flip of a



**ALL-WHEEL DRIVE SYSTEM** 

Makes mowing hilly, tough terrain easy. Front and rear wheels engage independently, distributing the right amount of traction where needed.

**TACKLE TOUGH HILLS AND SLOPES** 

Toro's new All-Wheel Drive Recycler® mower takes the muscle out of mowing hills, soft wet conditions and other tough mowing challenges. Extra traction makes it easy to manoeuvre with less effort, while the AutoMatic Drive system and traction assist handle keep you mowing at a comfortable pace on inclines up to 15°.



WATCH THE VIDEO









**MODEL** 

**KEY FEATURES** 

**Cutting Width** 

Lawn Area

**Engine** 

20960

ADS, ROD

55cm

Medium/Large

Briggs & Stratton®

Series 675 Exi 163cc (from Spring 2016)





### **DUAL-FORCE™ CUTTING SYSTEM**

Unique twin blade system chops clippings repeatedly into tiny bits and forces them back into the turf where they decompose quickly and provide nutrients and moisture to the soil.



### **AUTOMATIC DRIVE SYSTEM** *WITH* **TRACTION ASSIST**

This system automatically adjusts the mower's pace to your walking speed. For more challenging areas with uneven terrain, the Traction-Assist Handle helps control your speed.



### **QUICK STORAGE HANDLEBAR**

Handle stores vertically for easy compact storage and adjusts to ensure a comfortable mowing experience for any operator.

# TIMEMASTER™ 76cm/30" MOWER MOW UP TO 40% FASTER+

For homeowners with large gardens or grassed areas to mow, the Toro TimeMaster™ covers more ground in far less time. The sleek, lightweight body is surprisingly easy to manoeuvre, making it simple to circle trees or shrubs. The Dual-Force™ twin blade cutting system combined with Toro Atomic blades makes light work of grass cutting on a large scale and whether you collect or recycle the clippings, you're sure of a superior quality of cut.









YEAR	YEAR
I M I T E D	GUARANTEED TO START FULL WARRANTY

MODEL	20975
KEY FEATURES	ADS, BBC
Cutting Width	76cm
Lawn Area	Extra Large
Engine	Briggs & St Series 875





ADS, BBC	ADS, BBC, ES
76cm	76cm
Extra Large	Extra Large
Briggs & Stratton® Series 875 OHV 190cc	Briggs & Stratton Series 875 OHV 190cc





### **RECYCLE-ON-DEMAND**

Just a simple move of a lever changes the mower from grass collection to recycling mode. (20836, 20837 only)



**SINGLE-POINT HEIGHT OF CUT** 

Select the desired height of cut in one easy move. (20836, 20837 only)



### **QUICK STORAGE HANDLEBAR**

When you are finished mowing, flip the blue levers to raise the handles for compact storage. (20836, 20837 only)

# **FEED**YOUR GARDEN

Super Recycler mowers are Toro's best residential recycling mowers. The durable cast aluminium cutting deck, combined with strategically placed kickers, provides the best quality of cut and recycling performance, so you can save time mowing, whilst achieving an excellent quality finish. They are built to last, with a full 5-year warranty for total peace of mind.



Key: ADS = AutoMatic Drive System | VS = Variable Speed | BBC = Blade Brake Clutch | ROD = Recycle on Demand | ES = Electric Start | = Step-up Feature





### **CAST ALUMINIUM DECK**

The die-cast deck is lightweight and corrosion resistant. Precision casting also produces outstanding quality of cut for improved performance.



### **BLADE BRAKE CLUTCH (BBC)**

Stops the blade but enables the engine to continue running, while emptying the grass bag or travelling over non-grassed areas. (20897 only)



**CUTTERBLADE ACCELERATOR** 

Specifically designed to increase airflow, the result is improved grass collection. (20835/20899 only)

# FOR SUPERIOR GRASS COLLECTION

The robust cast aluminium decks on Toro's Super Bagger mowers have a large rear discharge opening that allows more grass to flow into the bag. An innovative inter-lock switch eliminates the need for a rear flap, making it faster and easier to empty the grassbag on models 20897 & 20899.









### **EXTRA STRENGTH**

The 6mm thick die-cast aluminium deck is designed to withstand the abuse of commercial mowing whilst minimising overall weight.

Extend the life of your mowing deck with replaceable steel wear skirts to protect against impact. (22293 only)

### **BLADE BRAKE CLUTCH (BBC)**

This stops the blade but enables the engine to continue running, while emptying the grass bag or travelling over non-grassed areas. (22293 only)

### **COMMERCIAL ENGINE OPTIONS**

The Kawasaki engine on 22293 has a 3.8L long range fuel tank to save time on re-fuelling It also has a replaceable oil filter. (22293 only)

## **TOUGH MACHINES** FOR TOUGH JOBS

With commercial grade engines and up to 6mm thick cast aluminium decks, Toro® Heavy Duty mowers are designed to withstand the demanding conditions of professional gardeners and landscapers. 22291 and 22293 offer excellent recycling and collecting performance all in one unit. Low hand arm vibration performance means extended productivity (refer to Operator's Manual for full details).













MODEL	22291	22293
Key Features	SP	3 Speed, BBC
Cutting Width	53cm	53cm
Lawn Area	Medium/Large	Medium/Large
Engine	Kawasaki® FJ180V 4-cycle 179cc	Kawasaki FJ180V Kai 4-cycle with oil filter 179cc

ADS = AutoMatic Drive System | SP = Self Propelled | BBC = Blade Brake Clutch | ROD = Recycle on Demand | ES = Electric Start | = Step-up Feature





### **DUAL-FORCE™ CUTTING SYSTEM**

Chops clippings repeatedly into tiny bits and forces them back into the turf where they decompose quickly and provide nutrients and moisture to the soil.



### **BLADE BRAKE CLUTCH (BBC)**

The TurfMaster™ is designed for ease of use, with a simple to use single bail control and BBC (Blade Brake Clutch) as standard.



#### **COMMERCIAL ENGINE**

The 3.8L long range fuel tank saves time on re-fuelling. It also has a replaceable oil filter.

# CUTS MORE GRASS IN A SINGLE PASS

The new TurfMaster covers more ground in less time, instantly decreasing mowing time. The 76cm/30" wide deck means savings of up to 40% on mowing time compared to a 53cm mower. Compact and manoeuvrable, the TurfMaster is surprisingly easy to handle, and takes up minimal transport and storage space. The precisely timed twin blade cutting system offers an excellent quality of cut – whether recycling, collecting or side discharging the clippings.







MODEL	22205TE
Key	SP, BBC
Cutting Width	76cm
Lawn Area	Large / Extra Large
Engine	Kawasaki® FJ180 Commercial 179cc





### PERFECT FOR STEEP SLOPES

Though suitable for all terrains, HoverPros excel in mowing tough, undulating ground and steep slopes, allowing these areas to be maintained safely and effectively, even up to  $45^{\circ}$  (except  $02615 = 25^{\circ}$ )

# **IDEAL FOR UNEVEN OR SLOPED SURFACES**

The HoverPro range offers the ideal mowing solution for areas where wheeled mowers leave a poor finish or are simply unable to perform. The HoverPro's excellent hovering capability and absence of wheels minimalises the risk of the mower dropping off the grass edge, (which could result in turf damage and crushed edges) - making these mowers an ideal choice for maintaining areas around flower beds.















MODEL	02615	02612	02604	02606
Key Features	HoverPro™ 400	HoverPro <sup>™</sup> 450	HoverPro™ 500	HoverPro™ 550
Cutting Width	40cm	46cm	51cm	53cm
Lawn Area	Small	Medium	Medium/Large	Medium/Large
Engine	Honda® GXV57	Honda GCV-160 OHC	Honda GCV-160 OHC	Honda GCV-160 OHC
Cutter System	Nylon Line	Nylon Line	Steel Cutting Blade	Steel Cutting Blade
Slope Angle	25°	45°	45°	45°

<sup>\*</sup> For full warranty terms and conditions, please refer to the operator's manual on www.toro.com



### OPTIONAL ACCESSORIES



**HI-RISE KIT** 

Simply bolt to existing deck to increase height of cut by 35mm. (Available for 02615 & 02612 only)



TRANSPORT WHEELS

Makes machine easier to manoeuvre to and from cutting areas. (Not available for 02615)



**EXTENSION HANDLES** 

Makes working on slopes or hard to reach areas even easier. (Not available for 02615)





### **NEW TORO® V-TWIN ENGINE**

This premium Toro engine features a patent pending Max-Flo™ self-cleaning airbox filtration system, quick-drain oil hose, double barrel carburettor and is built to the Toro standard of quality for trusted reliability and dependability.



### SMART PARK™ BRAKING SYSTEM

Toro's unique braking system automatically stops the blade and sets the parking brake when you get off the mower, for added safety.



### **TILTING STEERING COLUMN**

An adjustable column and intuitive steering wheel make the TimeCutter® easy to get on and off, and comfortable to drive.

# GO ANYWHERE WITH THE NEW TIMECUTTER

Now you can have your tractor and your zero turn too. Toro's new TimeCutter® SW mowers are the perfect blend of both. You get the controls and side hill stability of a tractor, with the manoeuvrability and time savings of a zero turn mower.

A variety of attachments are also available including baggers.





 $<sup>^{\</sup>ast}$  For full warranty terms and conditions, please refer to the operator's manual on www.toro.com





### **NEW SMART SPEED® - NOW 3 SPEEDS TO CHOOSE FROM**

Operate at the right speed for optimal performance by selecting different ground speed ranges without affecting the blade or engine speeds. Mow large open areas at high speed, collect or tow at medium speed, and use low speed for controlled manoeuvring.



### **FUN, EASY TO USE LEVERS**

Two easy-to-use levers replace the hand and foot controls on a tractor, controlling forward, reverse, left and right movements.



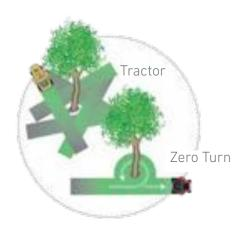
### **ACCESSORIES**

A range of accessories are available to help you in the garden including baggers and cargo carriers.

# MAKE MOWING FAST & EASY

The new TimeCutter ZS series of Zero Turn mowers are reliable, dependable, easy to use and best of all, fun to drive, so you can now spend more time enjoying your garden and less time mowing it.

The Toro TimeCutter is so manoeuvrable, it can cut your mowing time almost in half. The steering levers are surprisingly easy to use; in no time almost you will be moving around obstacles in your garden with ease.



Mow around obstacles in one easy movement.





### with a flip-up floor pan

in under two minutes without tools

with automotive-style sealed bearings on deck blade spindles

a pressure washer beneath the deck



# HEAVY DUTY CONSTRUCTION

The Titan deck has 10 gauge steel plates welded together, capped by a bull-nose bumper to protect the leading edge of the deck. The heavy duty fully tubular steel frame provides durability and performance.



### **OPTIONAL TWIN BAGGER KIT**

Need to collect the cuttings? Choose the optional twin bagger kit from our range of Titan accessories.



### **ZERO TURN TECHNOLOGY**

With Zero-Turn technology, you can easily trim close up to trees, flower beds and other garden objects.

### **CUTTING EDGE PERFORMANCE**

The new Titan® ZX series has professional features similar to those found on our commercial zero turn mowers, for long lasting, superior performance.

The heavy-duty tubular steel frame and the fabricated decks are designed to withstand the demands of professional mowing, while also providing the manoeuvrability of Zero Turn technology. These new 2015 models feature numerous design and component improvements for exeptional performance and durability.







MODEL	74846	74848
	ZX 4800 Titan Zero Turn	ZX 5400 Titan Zero Turn
Lawn Area	up to 10,000 m²	10,000+ m <sup>2</sup>
Cutting Width	122cm	▶ 137cm
Engine	Kawasaki V-Twin 726cc FR651-V	Kawasaki V-Twin 726cc FR691-V
Deck Type	3-Blade, Recycler Side Discharge	3-Blade, Recycler Side Discharge

<sup>\*</sup> Optional ROPS quick release folding pin kit available – order 130-6850
\*\* For full warranty terms and conditions, please refer to the operator's manual on www.toro.com





### **SPECIALLY DESIGNED DECK**

Two blades counter-rotate to create a powerful airflow that directs grass clippings to the collector, improving collection performance.



### **RECYCLE-ON-DEMAND**

Simply use the foot operated pedal to swap from rear collect to time-saving recycling mode. (DH210 / DH220 only)



### **WASHOUT PORT**

Easily clean grass and debris from under the deck. Simply attach a garden hose and turn on the water supply. (DH210 / DH220 only)

# VERSATILITY FOR LARGER GARDENS

With a DH Series tractor you can choose between recycling and rear collection, depending on conditions. The counter rotating blades create a powerful airflow that easily collects grass clippings and autumn leaves. Also there's no need to get off the tractor to empty the large collector, it's easy to do from the seat.

With a choice of decks and engine sizes there's sure to be an option to suit your requirements.











MODEL	74560	74585	74596
	DH140	DH210	DH220
Lawn Area	up to 4500m²	up to 5000m²	up to 5000m²
Cutting Width	92cm	102cm	102cm
Engine	Briggs & Stratton® 344cc	Briggs & Stratton 500cc	Briggs & Stratton 650cc
Deck Type	2-Blade Recycler	2-Blade Recycler	2-Blade Recycler


### SPECIFICATIONS

MODELS	Recycler®						<b>Smart Stow</b>	
	20950	20952	29639	20955	20956	20958	20959	
PERFORMANCE								
Lawn Area	Medium	Medium	Medium	Large	Large	Large	Large	
Cutting Width (cm)	48cm	48cm	50cm	55cm	55cm	55cm	55cm	
Engine/Motor	Toro OHV 159cc	Toro OHV 159cc with alternator	Toro OHV 159cc	Briggs & Stratton Series 675 Exi 163cc	Briggs & Stratton Series 675 190cc	Briggs & Stratton Series 675 190cc	Briggs & Stratton® Series 675 190cc	
Drive System	AutoMatic Drive	AutoMatic Drive	Self Propelled	AutoMatic Drive	AutoMatic Drive	AutoMatic Drive	Self Propelled	
Height of Cut (mm)	2-point, 21–98mm	2-point, 21–98mm	4-point, 25–102mm	4-point, 25–102mm	4-point, 25–102mm	4-point, 25–102mm	4-point, 25-102mm	
Grassbag Capacity (Litres)	60L	60L	60L	74L	74L	74L	74L	
Fuel Tank Capacity (Litres)	1.0L	1.0L	1.0L	0.9L	0.9L	0.9L	0.9L	
Deck Material	Steel	Steel	Steel	Steel	Steel	Steel	Steel	
Weight (kg)	34kg	38.5kg	34kg	37kg	40kg	41kg		
Dimensions 1	428 x 1050 x 512	428 x 1050 x 512	425 x 870 x 540	406 x 1029 x 597	406 x 1029 x 597	406 x 1029 x 597	445 x 990 x 602	
(collapsed, mm) Dimensions 2	1014 x 1490 x 512	1014 x 1490 x 512	953 x 1461 x 540	1003 x 1499 x 597	1003 x 1499 x 597	1003 x 1499 x 597	1003 x 1524 x 602	
(assembled, mm) Warranty - Home Owner*	2 Year Full Coverage* 2 Year Full - GTS**	2 Year Full Coverage* 2 Year Full - GTS**	2 Year Full Coverage* 2 Year Full - GTS**	2 Year Full Coverage* 2 Year Full - GTS**	2 Year Full Coverage* 2 Year Full - GTS**	2 Year Full Coverage* 2 Year Full - GTS**	2 Year Full Coverage* 2 Year - GTS**	
Warranty - Commercial*	30 days	30 days						
USER-FRIENDLY FEAT	IIDES							
Recycling	•	•	•	•	•	•	•	
Super Recycling	-	-	-	-	-	-	_	
Recycling-On-Demand	•	•	-	•	•	•	_	
Side Discharge	-	_	_	•	•	•	•	
Rear Discharge	•	•	▼	-	- -	- -	_	
Grass/leaf Collection	•	•	•	•	•	•	•	
Recoil Start	•	•	•	•	•	•	•	
Electric Start	_	•	<u>-</u>	-	•	<u>-</u>	_	
Blade Brake Clutch (BBC)	-	-	-	-	-	•	_	
AutoMatic Drive System	•	•	_	•	•	•	<u> </u>	
3-speed Variable Speed	-	-	-	-	-	- -	_	
Fixed Speed	-	-	•	<u>-</u>	<u>-</u>	<u>-</u>	_	
Blade Accelerator	-	_	-	-	_	_	•	
Deck Kickers	•	•	-	1	1	1	1	
Folding Handlebar	•	•	•	•	•	•	•	
Quick Storage Handlebar	-	-	-	_	-	-	•	
Height Adjustable Handlebar	•	•	-	•	•	-	•	
Handle Cable Guards	-	<u>-</u>	<u>-</u>	<u>-</u>	<u>-</u>	<u>-</u>	<u> </u>	
Anti Scalp cup	-	=	=	-	=	<b>=</b>	_	
Wheel Bearings	-	-	-	- -	-	<del>-</del>	_	
Wash-out Port	-	-	-	•	•	•	•	
Dual Blades	-	-	-	-	-	- 	_	
Traction Assist	-	-	-	▼	▼	▼	_	
Vertical Stow	_	_	_	<u>-</u>	_    -	<b>-</b>  -	•	
Operator Presence Control	•	•	•	•	•	•	•	

 $<sup>^{*}</sup>$  For full warranty terms and conditions, please refer to the operator's manual on www.toro.com  $^{**}$  GTS = Guaranteed to start

### MOWER DIMENSIONS

Dimensions 1 = Height 1 x Length 1 x Width Dimensions 2 = Height 2 x Length 2 x Width

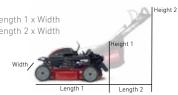


MODELS	AWD			Super Recycler		Length 1 Length 2	
	20960	20975	20977	20836	20837	20792	20797
PERFORMANCE							
Lawn Area	Large	Extra Large	Extra Large	Medium	Medium	Medium / Large	Medium / Large
Cutting Width (cm)	55cm	76cm	76cm	48cm	48cm	53cm	53cm
Engine/Motor	Briggs & Stratton Series 675 Exi 163cc	Briggs & Stratton Series 875 190cc	Briggs & Stratton Series 875 190cc	Toro® OHV 159cc	Honda GCV OHV 160cc	Briggs & Stratton Series 675 190cc	Briggs & Stratton Series 675 190cc
Drive System	AutoMatic Drive	AutoMatic Drive	AutoMatic Drive	AutoMatic Drive	AutoMatic Drive	AutoMatic Drive	AutoMatic Drive
Height of Cut (mm)	4-point, 25-102mm	2-point, 32–108mm	2-point, 32–108mm	1-point, 25–102mm	1-point, 25–102mm	4 point, 32–108mm	4 point, 32–108
Grassbag Capacity (Litres)	74L	88L	88L	60L	60L	65L	65L
Fuel Tank Capacity (Litres)	0.9L	1.1L	1.1L	1.1L	1.1L	0.9L	0.9L
Deck Material	Steel	Steel	Steel	Aluminium	Aluminium	Aluminium	Aluminium
Weight (kg)	35kg	62kg	64kg	38kg	37kg	38kg	42kg
Dimensions 1 (collapsed, mm)	406 x 1029 x 597	533 x 1041 x 813	533 x 1041 x 813	432 x 965 x 597	432 x 965 x 597	406 x1321 x 581	406 x 1321 x 581
Dimensions 2 (assembled, mm)	1003 x 1499 x 597	1067 x 1651 x 813	1067 x 1651 x 813	1029 x 1638 x 597	1029 x 1638 x 597	1016 x 1638 x 581	1016 x 1638 x 581
Warranty - Home Owner*	2 Year Full Coverage* 2 Year - GTS**	3 Year Full Coverage* 3 Year - GTS**	3 Year Full Coverage* 3 Year - GTS**	5 Year Full Coverage* 5 Year - GTS**	5 Year Full Coverage* 5 Year - GTS**	5 Year Full Coverage* 5 Year - GTS**	5 Year Full Coverage 5 Year - GTS**
Warranty - Commercial*	30 days	90 days	90 days	90 days	90 days	90 days	90 days
USER-FRIENDLY FEAT	TURES						
Recycling	•	•	•	•	•	•	•
Super Recycling	_	_	_	•	•	•	•
Recycling-On-Demand	•	_	_	•	•	_	_
Side Discharge	•	•	•	_	_	•	•
Rear Discharge	-	_	-	•	•	•	•
Grass/leaf Collection	•	•	•	•	•	•	•
Recoil Start	•	•	•	•	•	•	•
Electric Start	_	-	•	_	_	_	•
Blade Brake Clutch (BBC)	_	•	•	_	_	_	_
AutoMatic Drive System	•	•	•	•	•	•	•
3-speed Variable Speed	-	-	_	_	_	_	_
Fixed Speed	_	_	<u> </u>	_	_	_	<u> </u>
Blade Accelerator	•	-	_	•	•	•	•
Deck Kickers	1	-	_	•	•	•	•
Folding Handlebar	•	•	•	•	•	•	•
Quick Storage Handlebar	-	•	•	•	•	<u> </u>	<u> </u>
Height Adjustable Handlebar	•	•	•	•	•	•	•
Handle Cable Guards	_	_	_	_	_	_	_
Anti Scalp cup	_	-	_	_	_	_	_
Wheel Bearings	-	•	•	•	•	_	_
Wash-out Port	•	•	•	•	•	•	•
Dual Blades	-	•	•	_	<u> </u>	<u> </u>	<u> </u>
Traction Assist	•	•	•	•	•	_	
Vertical Stow	_	_	<u> </u>	_	_   	<u> </u>	_   
Operator Presence Control	•	•	•	•	•	•	•

### SPECIFICATIONS

### MOWER DIMENSIONS

Dimensions 1 = Height 1 x Length 1 x Width Dimensions 2 = Height 2 x Length 2 x Width



MODELS	Super Bagger		Proline		TurfMaster™	
	20835	20899	20897	22291	22293	22205TE
PERFORMANCE	I	I				I
Lawn Area	Medium	Medium / Large	Medium / Large	Medium / Large	Medium / Large	Large
Cutting Width (cm)	48cm	53cm	53cm	53cm	53cm	76cm
Engine/Motor	Toro OHV 159cc	Honda GCV OHV 160cc	Honda GCV OHV 160cc	Kawasaki® FJ180V 4-cycle 179cc	Kawasaki® Kai FJ180V 4-cycle 179cc with guard	Kawasaki® Kai FJ180\ Commercial 179cc with guard
Drive System	AutoMatic Drive	AutoMatic Drive	AutoMatic Drive	Self Propelled	Variable, 3-speed	Fixed Speed
Height of Cut (mm)	1-point, 25–102mm	4-point, 30–108mm	4-point, 30–108mm	4-point, 25–114mm	4-point, 25-114mm	2-point, 38–127mm
Grassbag Capacity (Litres)	60L	65L	65L	77L	77L	88L
Fuel Tank Capacity (Litres)	•	1.1L	_	1.8L	3.8L	3.8L
Deck Material	Aluminium	Aluminium	Aluminium	Aluminium	Aluminium	Steel
Weight (kg)	38kg	36kg	36kg	60kg	62kg	80kg
Dimensions 1	432 x 965 x 514	432 x 965 x 581	432 x 965 x 581	419 x 1245 x 565	470 x 1245 x 565	597 x 1207 x 813
(collapsed, mm) Dimensions 2					1	I
(assembled, mm)	1029 x 1638 x 514	1111 x 1549 x 581	11111 x 1549 x 581	914 x 1537 x 565	914 x 1537 x 565	895 x 1727 x 813
Warranty - Home Owner*	5 Year Full Coverage* 5 Year - GTS**	5 Year Full Coverage* 5 Year - GTS**	5 Year Full Coverage* 5 Year - GTS**	2 Year	2 Year	2 Year
Warranty - Commercial*	90 days	90 days	90 days	1 Year	1 Year	1 Year
USER-FRIENDLY FEA	TURES					
Recycling	_	•	•	•	•	•
Super Recycling	_	<del>-</del>	_	•	•	_
Recycling-On-Demand	_	_	_	_	_	_
Side Discharge	_	•	•	_	_	•
Rear Discharge	•	_	_	_	_	_
Grass/leaf Collection	•	•	•	•	•	•
Recoil Start	•	•	•	•	•	•
Electric Start	_	<u> </u>	_	_	_	<u> </u>
Blade Brake Clutch (BBC)	_	_	•	_	•	•
AutoMatic Drive System	•	•	•	_	_	
3-speed Variable Speed	_	_	_	_	•	_
Fixed Speed	_	<u> </u>	_	•	_	•
Blade Accelerator	•	•	_	_	_	_
Deck Kickers	_	_	_	_	_	_
Folding Handlebar	•	•	•	_	_	_
Quick Storage Handlebar	_	•	•	_	_	_
Height Adjustable Handlebar	•	•	•	•	•	•
Handle Cable Guards	_	_	_	•	•	_
Anti Scalp cup	_	<u> </u>	_	•	•	_
Wheel Bearings	•	_	_	•	•	•
Wash-out Port	_	_	_	_	_	_
Dual Blades	_	_	_	_	_	•
Traction Assist	•	<u> </u>	_	_	_	_
Vertical Stow	_	_	_	_	_	_
Operator Presence Control	•		•	•	•	•

 $<sup>^{\</sup>ast}$  For full warranty terms and conditions, please refer to the operator's manual on www.toro.com  $^{\ast\ast}$  GTS = Guaranteed to start

MODELS	HoverPro <sup>™</sup> 400	HoverPro™ 450	HoverPro <sup>™</sup> 500	HoverPro™ 550
	02615	02612	02604	02606
PERFORMANCE				
Lawn Area	Small	Medium	Medium/Large	Medium/Large
Cutting Width (cm)	40cm	46cm	51cm	53cm
Engine	Honda GXV57	Honda GCV-160 OHC	Honda GCV-160 OHC	Honda GCV-160 OHC
Engine Capacity	57cc	160cc	160cc	160cc
Drive System	Push	Push	Push	Push
Deck Type	Polymer	Polymer	Polymer	Polymer
Cutter System	Nylon Line	Nylon Line	Steel Cutting Blade	Steel Cutting Blade
Height of Cut (mm)	18-30mm	18-30mm	16-34mm	16-34mm
Slope Angles	25°	45°	45°	45°
Fuel Tank Capacity (Litres)	0.27L	0.77L	0.77L	0.77L
Weight (kg)	12.5kg	17.6kg	19kg	19kg
*Warranty	2 year	2 year	2 year	2 year
USER-FRIENDLY FEATUR	RES			
Recoil Start	•	•	•	•
Folding Handlebar	•	•	•	•
Quick Storage Handlebar	•	•	•	•
Height Adjustable Handlebar	•	•	•	•
Softgrip Handlebar	•	•	•	•
Washout Port	_	_	_	_
Grass/Leaf Collection	_	_	_	_
Operator Presence Control	•	•	•	•
Extension Handlebar - Kit	_	▼	▼	▼
Transport Wheels - Kit	_	▼	▼	▼
Hi-Rise - Kit	▼	▼	_	_

MODELS	Handheld Flectric Blower/Vacs

	51563	51681
PERFORMANCE	Ultra	UltraPlus
MAXIMUM AIR SPEED	up to 250 mph	up to 250 mph
LOW AIR SPEED	100 mph	100 mph
MOTOR	12,0 Amps	12,0 Amps
AIR VOLUME (VACUUM MODE)	11.6 m³/min	11.6 m³/min
METAL SERRATED IMPELLER	•	•
12M POWER CORD	•	•
WEIGHT	3.8 kg	4.0 kg

### **USER-FRIENDLY FEATURES**

SPEED CONTROL	Variable		Variable
LEAF REDUCTION	88% to <11/4 cm		97% to <1¼ cm
CORD STORAGE HOOK	•		•
$SHREDZ\text{-}ALL^{\mathsf{TM}}\;SHRED\;RING$	-   -		•
OSCILLATING NOZZLE	-		•

### SPECIFICATIONS

	TimeCutters Zero Turn Mowers 74650 74655 74657 New! 74661				74670 74675 74680		
PERFORMANCE	ZS 3200S	ZS 4200S	ZS 4200T	ZS 5000	SW 3200	SW 4200	SW 5000
Lawn Area	up to 5000m²	up to 7000m <sup>2</sup>	up to 7000m <sup>2</sup>	up to 10,000m <sup>2</sup>	up to 5000m²	up to 7000m²	up to 10,000m²
						·	
Cutting Width (cm)	81cm	107cm	107cm	127cm	81cm	107cm	127cm
Engine/Motor	Toro 452cc Single Cylinder	Toro 452cc Single Cylinder	Toro 708c Twin Cylinder	Toro 708c Twin Cylinder	Toro 452cc Single Cylinder	Toro 708cc Twin Cylinder	Toro 708cc Twin Cylinder
Transmission System	Dual Hydrostatic	Dual Hydrostatic	Dual Hydrostatic				
Height of Cut (mm)	1-point, 38-114mm	1-point, 38-114mm	1-point, 38-114mm				
Grassbag Capacity (Litres)	▼	▼	▼	▼	▼	▼	▼
Fuel Tank Capacity (Litres)	11.3L	11.3L	11.3L	11.3L	11.3L	11.3L	11.3L
Deck Type	1-Blade Recycler, Side Discharge	2-Blade Recycler, Side Discharge	2-Blade Recycler, Side Discharge	3-Blade Recycler, Side Discharge	1-Blade Recycler, Side Discharge	2-Blade Recycler, Side Discharge	3-Blade Recycler, Side Disch
Weight (kg)	238kg	254kg	254kg	290kg	207kg	226kg	267kg
Dimensions assembled, H x W x L (mm)	947 - 994 - 1824	1054 - 1367 - 1824	1054 - 1367 - 1824	1054 - 1600 - 1852	1153 - 919 - 2004	1153 - 1143 - 2004	1153 - 1356 - 2004
Tyres	28cm x 10cm Ribbed (Front) 46cm x 15cm - 20cm (Rear)	28cm x 10cm Ribbed (Front) 46cm x 19cm - 20cm (Rear)	28cm x 10cm Ribbed (Front) 46cm x 19cm - 20cm (Rear)	33cm x 13cm Ribbed (Front) 46cm x 24cm - 20cm (Rear)	28cm x 10cm Ribbed (Front) 46cm x 15cm - 20cm (Rear)	33cm x 13cm Ribbed (Front) 46cm x 19cm - 20cm (Rear)	33cm x 13cm Ribbed (Front) 46cm x 24cm - 20cn (Rear)
Warranty - Home Owner*	3 Year Limited	3 Year Limited	3 Year Limited				
Warranty - Commercial*	30 Days	30 Days	30 Days				
USER-FRIENDLY FEA	TURES						
Recycling Cutting System	•	•	•	•	•	•	•
Side Discharge	•	•	•	•	•	•	•
Offset Cutterdeck	•	•	•	•	•	•	•
Anti-Scalp Rollers	-	•	•	•	-	•	•
Grass/Leaf Collection	▼	▼	▼	▼	▼	▼	▼
Smart Speed	•	•	•	•	_	_	_
Smart Park	_	<del>-</del>	_	_	•	•	•
Deck Lift Pedal	▼	▼	▼	▼	▼	▼	▼
Wash-out Port	•	•	•	•	•	•	•
Dual Headlights	_	<u> </u>	<u> </u>	-	<del>-</del>	_	_
Seat - Back Height (mm)	380mm	380mm	460mm	460mm	380mm	380mm	460mm
Adjustable Seat	-	_	_	_	•	•	•
Arm Rest	_	- 1	•	•	_	-	•
Hour Meter	▼	▼	 	▼	▼	▼	▼
Engine Guard	•	•	•	•	•	•	•
Cup Holder/Storage Compartment	•	•	•	•	•	•	•
Tow-Hitch	•	•	•	•	•	•	•
Bagger - Kit	▼	▼	▼	▼	▼	▼	▼
Anti-Vibration Mat	▼	▼	▼	▼	▼	▼	▼

<sup>\*</sup> For full warranty terms and conditions, please refer to the operator's manual on www.toro.com  $^{**}\,\mathrm{GTS}=\mathrm{Guaranteed}$  to start

MODELS	Titans			
	74846	74848		
PERFORMANCE	ZX 4800	ZX 5400		
Lawn Area	up to 10,000m²	up to 10,000+m²		
Cutting Width (cm)	122cm	137cm		
Engine/Motor	Kawaksaki V-Twin 726cc FR651 - V	Kawasaki V-Twin 726cc FR691 - V		
Transmission System	Dual Hydrostatic with charge pumps	Dual Hydrostatic with charge pumps		
Height of Cut (mm)	1-point, 38-114mm	1-point, 38-114mm		
Grassbag Capacity (Litres)	▼	▼		
Fuel Tank Capacity (Litres)	19.5L	19.5L		
Deck Type	3-Blade Recycler Side discharge	3-Blade Recycler Side discharge		
Weight (kg)	329kg	334kg		
Dimensions assembled, H x W x L (mm)	1877 - 1567 - 2062	1877 - 1730 - 2062		
Tyres	33cm x 13cm Smooth (Front) 56cm x 25cm - 25cm (Rear)	33cm x 25cm Smooth (Front) 56cm x 25cm - 25cm (Rear)		
Warranty - Home Owner*	3 Year Limited or 240 hrs	3 Year Limited or 240 hrs		
Warranty - Commercial*	3 Year, Limited or 240 hrs	3 Year, Limited or 240 hrs		
USER-FRIENDLY FEATURE	S			
Recycling Cutting System	•	•		
Side Discharge	•	•		
Offset Cutterdeck	•	•		
Anti-Scalp Rollers	•	•		
Grass/Leaf Collection	<b>V</b>	•		
Smart Speed	- :	_		
Smart Park	- :	_		
Deck Lift Pedal	•	•		
Wash-out Port	•	•		
Dual Headlights	▼	▼		
Seat - Back Height (mm)	460mm	460mm		
Adjustable Seat	•	•		
Arm Rest	•	•		
Hour Meter	•	•		
Engine Guard	•	•		
Cup Holder/Storage Compartment	•	•		
Tow-Hitch	•	•		
Bagger Kit	▼	▼		
Anti-Vibration Mat	_	_		

	74560	74585	74596
PERFORMANCE	DH140	DH210	DH220
Lawn Area	Up to 4500m²	Up to 5000m²	Up to 5000m²
Cutting Width (cm)	92cm	102cm	102cm
Engine/Motor	Briggs & Stratton® 344cc	Briggs & Stratton® 500cc	Briggs & Stratton® 650cc
Transmission System	Hydrostatic	Hydrostatic	Hydrostatic
Height of Cut (mm)	30-80mm 1-point hand adjustment	30–98mm 1-point hand adjustment	30–98mm 1-point hand adjustment
Grassbag Capacity (Litres)	250L	300L	300L
Fuel Tank Capacity (Litres)	8L	8L	8L
Deck Type	2-blade, Recycler	2-blade, Recycler	2-blade, Recycler
Weight (kg)	232kg	246kg	256kg
Dimensions assembled, H x W x L (mm)	104 x 95 x 232	119 x 110 x 260	119 x 110 x 260
Tyres	15" x 6" - 6, 4-ply (Front) 18" x 8.50" - 8, 4-ply (Rear)	16" x 6.5" - 8,4-ply with Precision Ball Bearings (Front) 20" x 10.00" - 8,4-ply with Flange Hub Mounting (Rear)	16" x 6.5" - 8, 4-ply with Precision Ball Bearings (Fr 20" x 10.00" - 8, 4-ply with Flange Hub Mounting (Rear
Warranty – Home Owner*	2 Year Limited	2 Year Limited	2 Year Limited
Warranty - Commercial*	30 Days	30 Days	30 Days
USER-FRIENDLY FE	ATURES		
Recycling Cutting System	•	•	•
Recycle-on-Demand	_	•	•
Side Discharge	_	_	_
Offset Cutterdeck	_	•	•
Anti-Scalp Rollers	_	•	•
Grass/Leaf Collection	•	•	•
Empty Grassbag from Seat	•	•	•
KeyChoice	•	•	•
	•	• - visual	• - visual
Bag Full Indicator		•	•
Bag Full Indicator Wash-out Port	_		
	_ 	•	•
Wash-out Port	— — 290mm		350mm
Wash-out Port Dual Headlights Seat-Back Height		•	
Wash-out Port Dual Headlights	  290mm  ▼	290mm	350mm





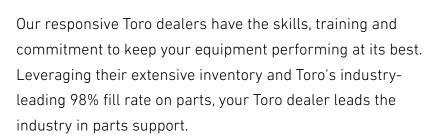
# EXPERIENCE THE TORO DIFFERENCE... ONLY AT YOUR LOCAL TORO DEALER

When you buy a Toro, you get the total Toro treatment. Your Toro dealer knows how to treat you right. They roll out the red carpet every day to provide you with exceptional customer service, competitive pricing, special financing options and more. Visit your independent dealer for products that cover your needs year-round, or go to **toro.com** 

### **ESSENTIAL TORO PARTS**

Protect the reliability and productivity of your equipment with parts designed specifically for your Toro products.

Made from premium materials and engineered to enhance the safety and performance of your Toro equipment, every part we ship comes with a one-year full warranty.





### **GENUINE TORO® BLADES**

Keeping your mower blade sharp will give you the best quality of cut, and Toro has the right blade for every application and for virtually every turf condition. Using sharp, genuine Toro mower blades will help produce a crisp, quality cut and contribute to the ongoing vitality of your garden – everytime you mow.

PART#	DESCRIPTION	CATEGORY
108-3762-03	Recycling Blade	53cm Super Recycler®
108-9764-03	Atomic Blade	55cm Recycler (AWD & RWD)
112-8841-03	Standard Blade	50cm Recycler
120-9500-03	Standard Blade	TimeMaster
20120P	Blade Kit (includes 2 blades)	TimeMaster



### TORO OIL & PREMIUM FUEL TREATMENT

To maximize the performance of your Toro product, we highly recommend using Toro oil, which has been specifically formulated for best results.

PART#	DESCRIPTION
38916	Toro Summer Oil SAE30 18 oz. (24 bottles/ case)
117-0066	Toro Full Synthetic Oil (32 oz bottle)
117-0089	Toro Premium Fuel Treatment 4oz bottle
131-6572	Toro Full Synthetic Oil (32 oz bottle)
117-0089	Toro Premium Fuel Treatment (12oz Bottle) (12 Bottles per case)
117-0090	Toro Premium Fuel Treatment (16 oz bottle)



### **BAG KITS AND REPLACEMENT BAGS**

Delivering a clean sweep and beautiful after-cut appearance, Toro walk behind mower bags and replacement bags provide a fresh, clean looking garden.

PART#	DESCRIPTION	CATEGORY
115-4664	Replacement Bag	55cm Recycler AWD
115-4673	Replacement Bag	55cm Recycler RWD
121-5770	Replacement Bag	76cm TimeMaster
114-2664	Replacement Bag	53cm Super Recycler
114-2679-03	Bag Frame only	55cm Recycler RWD
114-2639-03	Bag Frame only	55cm Recycler AWD
121-2333-03	Bag Frame only	53cm Super Recycler
121-5766-03	Bag Frame only	76cm TimeMaster
59307	Replacement Bag and Frame Assembly	55cm Recycler AWD
59312	Replacement Bag and Frame Assembly	55cm Recycler RWD



### **REPLACEMENT WHEELS**

Replace your worn or damaged wheels with new, genuine Toro wheels.

PART#	DESCRIPTION	CATEGORY
107-3708	20cm Wheel ASM (Front)	53cm Super Recycler
107-3709	20cm Wheel Gear ASM (Rear)	53cm Super Recycler
115-2894	20cm Wheel ASM (Front)	55cm Recycler RWD
115-2894	20cm Wheel ASM (Rear)	55cm Recycler AWD Low Wheel
115-4695	20cm Wheel Gear ASM (Rear)	55cm Recycler RWD
117-5995	20cm Wheel and Tire ASM (Rear)	50cm Recycler
119-0311	20cm Wheel ASM (Front)	55cm Recycler AWD
119-0313	28cm Wheel ASM (Rear)	55cm Recycler AWD High Wheel
119-3777	18cm Wheel and Tire ASM (Front)	50cm Recycler
125-2509	25cm Wheel Gear ASM (Rear)	76cm TimeMaster
125-2510	20cm Wheel ASM (Front)	76cm TimeMaster







Toro is always there to help you care for your landscapes the way you want, when you want, better than anyone else.



### Count on it.



Hayter Limited (Part of the Toro Company)
Spellbrook, Bishop's Stortford, Hertfordshire,
England CM23 4BU
Tel: +44 (0) 1279 723444
Fax: +44 (0) 1279 600338
Customer Service Helpline: 0800 616 298
Customer Service Helpline: 0800 616 298
Customer Service Helpline: 0800 616 298 email: sales@hayter.co.uk

**GB** Printed in UK. ©2016 The Toro Company. All Rights Reserved.

111-9585 (A)









facebook.com twitter.com/TheToroCompany youtube.com/ToroCompanyEurope